## **Series Drop Box**





# With a gentle tap, the key will automatically fall off.

#### **Product features**

- · Key drop design
- Easy to take and return
- · Access only via Password
- Suitable for indoor and outdoor
- Special structure anti-theft design
- Audible and visual alarms
- · Mechanical lock and internal memory backup during power outages
- Reliable anti-tamper cable seals for enhanced security
- 5 years warranty included

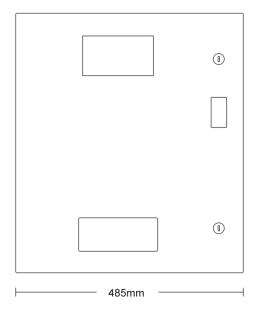
## **Series Drop Box**

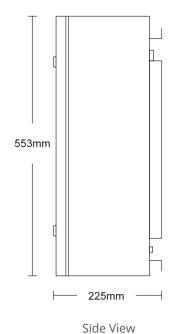


### **Specifications**

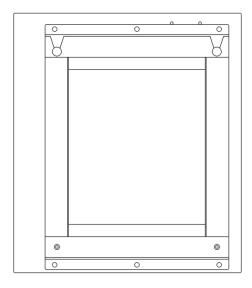
Modelsu	Capacity		Dimensions	Net weight
A-180D S1	15 key positions		485 (W) x 553 (H) x 225 (D) mm	60 kg
Construction				
Material		1.5 mm steel, powder coated		
Color		white		
Door		Solid steel		
Key panel pattern		Alternating rows of 5		
Mounting		Wall mount		
Power				
Power supply		Input: 110V - 240V AC Output: 12V DC		
Power consumption		12V 2amp max		
Certifications		CE, FCC, RoHS, ISO9001		
Controller				
Operating system		based on Android		
Display		7" touch screen		
Data storage		RAM 1GB + ROM 8GB		
Cabinet access		PIN code		
Communications				
Network		Ethernet TCP/IP / Wifi		
USB		Support		







Front View







Top View